

District Health Assessment for Multiple District 1 through June 2021

MIERIA	TOWAL	Clubs										Mem	bership				Member	Strength		Cancella	tion	Re	ports	Finance	Le	adership
Name	Status/ Number of Months in Status *	Active Clubs	Clubs in Status Quo	Clubs			Clubs	Net	Current Members In Active Clubs	Members	Current Total Members Count		Ne YTD (ir Drop Ac	ncludes tive and	YTD NetGrowth% (includes Active and Status Quo)	Months Ago	Average Member Count Per Club	% of Clubs with less than 20 members	Cancelle Club	d Lost Due to	% of Clubs Cancelled for Non-Financia I	% No MMR in 3 Months	% No Officer Report in 12 months	% of Clubs with balance 90+ days	Number of Zone Chairs Recorded	Number District of Officers Region Vacancies Chairs **
1 A		70	2	72	100%	3	2	1	1654	16	1670	281	321	-40	-2.34%	1,710	24	51%	38	31	100%	18%	0%	4%	14	6
1 BK		58	3	61	100%	0	2	-2	1733	26	1759	98	181	-83	-4.51%	1,842	30	41%	56	8	100%	21%	5%	7%	8	0
1 CN	T(24)	33	0	33	0%	1	1	0	983	0	983	129	115	14	1.44%	969	30	30%	69	10	100%	27%	0%	3%	5	0
1 CS	T(24)	24	3	27	100%	0	1	-1	581	36	617	41	81	-40	-6.09%	657	24	52%	77	5	0%	37%	4%	11%	0	0 2nd VDG
1 D		50	0	50	0%	0	3	-3	1532	0	1532	85	198	-113	-6.87%	1,645	31	24%	63	45	67%	26%	0%	0%	2	0 GLT
1 F	T(24)	30	1	31	100%	0	0	0	841	8	849	46	96	-50	-5.56%	899	28	32%	0	0	0%	10%	3%	3%	10	2
1 G	T(24)	33	4	37	100%	0	0	0	731	60	791	32	78	-46	-5.50%	837	22	51%	0	0	0%	11%	0%	11%	7	0 2nd VDG
1 H	T(24)	36	3	39	100%	1	0	1	907	43	950	84	77	7	0.74%	943	25	49%	0	0	0%	23%	10%	8%	8	0 2nd VDG
1 J		57	0	57	0%	2	1	1	2054	0	2054	174	241	-67	-3.16%	2,121	36	26%	1	19	100%	28%	7%	2%	8	1
1 M		57	0	57	0%	0	2	-2	1381	0	1381	89	204	-115	-7.69%	1,496	24	46%	82	48	100%	0%	0%	0%	9	0
		448	16	464	100%	7	12	-5	12397	189	12586	1059	1592	-533	-4.06%	13,119	28	40%	57	166	83%	19%	3%	4%	71	9

District Health Assessment for Multiple District 2 through June 2021

CAPTERNATION OF THE PROPERTY O	MA.				Clubs							Mem	bership			Member	r Strength	1	Cancella	tion	Re	ports	Finance	Le	adersh	ıip
District Name o	Status/ Number of Months on Status *	Active Clubs	Clubs in Status Quo	Clubs	% Status Quo Clubs n Financial suspension	Clubs			Current Members In Active Clubs	Members	Current Total Members Count		YTD (inclu Drop Active	rowth NetGrow	s Months nd Ago	Member	% of Clubs with less than 20 members	Cancelle Club	d Lost Due to	% of Clubs Cancelled for Non-Financia I	% No MMR in 3 Months	% No Officer Report in 12 months	% of Clubs with balance 90+ days	Number of Zone Chairs Recorded	of	n Vacancie s **
2 T1	T(24)	30	4	34	100%	4	6	-2	1025	84	1109	209	222	-13 -1.169	6 1,122	34	44%	43	97	0%	26%	0%	15%	3		VDG,GLT,GN
? T2	T(24)	38	0	38	0%	0	4	-4	1104	0	1104	108	176	-68 -5.80	6 1,172	29	55%	24	41	50%	32%	11%	8%	0		GST GLT,GMT,GS
2 T3	T(24)	33	1	34	100%	1	0	1	696	12	708	144	125	19 2.769	689	21	71%	0	0	0%	29%	6%	12%	6	2	
2 E1	T(24)	40	0	40	0%	0	1	-1	931	0	931	103	118	-15 -1.599	6 946	23	55%	5	7	100%	18%	0%	3%	11	0	
2 E2		59	0	59	0%	0	7	-7	1626	0	1626	164	338	-174 -9.679	6 1,800	28	51%	28	55	86%	19%	0%	3%	9	0	
2 X1		58	0	58	0%	1	1	0	1710	0	1710	234	270	-36 -2.069	ú 1,746	29	45%	64	3	100%	0%	0%	2%	8	2 (GST
2 X2	T(24)	39	0	39	0%	0	3	-3	961	0	961	145	193	-48 -4.769	á 1,009	25	49%	45	25	100%	8%	0%	8%	6	0	
2 X3		48	1	49	100%	0	1	-1	1337	13	1350	165	228	-63 -4.469	6 1,413	28	47%	9	8	100%	8%	0%	6%	6	0	
2 A 1	T(21)	31	4	35	100%	0	8	-8	880	88	968	73	276	-203 -17.349	6 1,171	28	57%	64	141	0%	23%	14%	17%	1	0 (GMT,GST
2 A 2		63	0	63	0%	0	0	0	1493	0	1493	81	211	-130 -8.019	6 1,623	24	49%	0	0	0%	32%	0%	2%	10	2	
2 A 3	T(24)	54	1	55	100%	1	2	-1	1146	13	1159	136	175	-39 -3.269	ú 1,198	21	58%	47	12	100%	0%	0%	4%	11	3	
2 S1		44	3	47	100%	0	1	-1	1404	122	1526	143	261	-118 -7.189	6 1, 64 4	32	47%	42	14	100%	26%	2%	9%	6	2 2	2nd VDG
2 S2		51	3	54	100%	1	3	-2	1371	27	1398	241	376	-135 -8.819	6 1,533	27	52%	12	22	67%	15%	0%	9%	5	0	
2 S3		50	0	50	0%	2	1	1	1791	0	1791	274	270	4 0.229	6 1,787	36	38%	30	14	100%	0%	0%	0%	10	0	
2 S4		67	1	68	100%	0	4	-4	1835	8	1843	238	289	-51 -2.699	6 1,894	27	47%	34	47	100%	13%	1%	3%	11	2	
2 \$5		56	3	59	100%	0	2	-2	2211	78	2289	234	289	-55 -2.35°	2,34 4	39	29%	36	28	100%	17%	0%	12%	10	0	
		761	21	782	100%	10	44	-34	21521	445	21966	2692	3817 -	1125 -4.879	23,091	29	49%	38	514	59%	16%	2%	6%	113 nted On 7/7	13	

Copyright 2021 LCI, Inc.

Printed On 7/7/2021 11:20:44PM MBR0085_DistrictHealthAssessment.rpt



District Health Assessment for Multiple District 2 through June 2021

INTERNIA	TIONAL	Clubs							_			Mem	bership				Member	Strength		Cancella	tion	Re	ports	Finance	Le	adership	<u>р</u>
	Status/ Number of Months in Status *	Active Clubs	Clubs in Status Quo		% Status Quo Clubs in Financia Suspension	Clubs	Cancelled Clubs	Net	Current Members In Active Clubs		Current Total Members Count	YTD Add	Ne YTD (ir Drop Ac	cludes tive and	YTD NetGrowth% (includes Active and Status Quo)	Months Ago	Average Member Count Per Club	% of Clubs with less than 20 members	Cancelle Club	d Lost Due to	% of Clubs Cancelled for Non-Financia I	% No MMR in 3 Months	% No Officer Report in 12 months	% of Clubs with balance 90+ days	Number of Zone Chairs Recorded	Number of Region Chairs Recorded	Officers Vacancies
3 E	T(24)	40	2	42	100%	0	5	-5	921	21	942	78	191	-113	-10.71%	1,055	23	50%	63	44	80%	21%	0%	5%	10	1 2nd VD	d DG,GMT,GST
3 NW	T(22)	45	0	45	0%	0	0	0	1116	0	1116	54	145	-91	-7.54%	1,207	25	51%	0	0	0%	42%	0%	0%	0	0 GS	БТ
3 SW	T(9)	55	1	56	100%	0	2	-2	1139	16	1155	92	221	-129	-10.05%	1,284	21	59%	54	46	100%	39%	0%	5%	0	0 GS	ST
		140	3	143	100%	0	7	-7	3176	37	3213	224	557	-333	-9.39%	3,546	23	54%	60	90	86%	35%	0%	3%	10	1	



District Health Assessment for Multiple District 4 through June 2021

INTERN	ATIONAL				Clubs							Mem	bership				Member	Strength		Cancellat	ion	Rep	oorts	Finance	Le	adership
	Status/ t Number of Months in Status *	Active Clubs	Clubs in Status Quo	Clubs				Net	Current Members In Active Clubs	Members	Current Total Members Count		Net@ YTD (inc Drop Acti	cludes ive and	YTD letGrowth% (includes Active and Status Quo)	Member Count 12 Months Ago	Average Member Count Per Club	% of Clubs with less than 20 members	Cancelle Club	Due to	% of Clubs Cancelled for Ion-Financia	% No MMR in 3 Months	% No Officer Report in 12 months	% of Clubs with balance 90+ days	Number of Zone Chairs Recorded	Number District of Officers Region Vacancies Chairs ** Recorded
4 C1	T(24)	41	1	42	100%	0	1	-1	949	1	950	109	140	-31	-3.16%	981	23	50%	40	1	100%	10%	0%	10%	12	4 2nd VDG,GST
4 C2	T(1)	50	2	52	100%	1	1	0	1217	18	1235	125	178	-53	-4.11%	1,288	24	58%	6	4	100%	13%	2%	8%	11	6
4 C3	T(24)	42	1	43	100%	3	1	2	1065	17	1082	201	126	75	7.45%	1,007	25	40%	41	15	100%	0%	0%	2%	6	0
4 C4		54	0	54	0%	4	3	1	1535	0	1535	334	337	-3	-0.20%	1,538	28	39%	6	42	33%	0%	0%	0%	11	6
4 C5		50	0	50	0%	0	1	-1	1253	0	1253	154	221	-67	-5.08%	1,320	25	48%	67	0	100%	0%	0%	6%	8	4
4 C6	T(24)	42	2	44	100%	2	4	-2	981	25	1006	167	219	-52	-4.91%	1,058	23	52%	38	44	75%	11%	0%	11%	9	5
4 A1		51	3	54	100%	2	1	1	1700	122	1822	243	249	-6	-0.33%	1,828	33	31%	9	15	100%	9%	0%	7%	11	1
4 A2		56	5	61	100%	0	1	-1	1555	148	1703	169	219	-50	-2.85%	1,753	28	34%	72	9	100%	10%	0%	8%	10	4
4 A3	T(24)	30	2	32	100%	0	1	-1	1013	29	1042	54	123	-69	-6.21%	1,111	34	34%	62	8	100%	16%	3%	13%	4	4 2nd VDG,GMT
4 L1	T(24)	30	1	31	100%	0	1	-1	468	0	468	55	165	-110	-19.03%	578	16	71%	9	5	0%	6%	3%	16%	6	4 2nd VDG,GST
4 L2	T(6)	45	6	51	100%	4	3	1	1232	81	1313	328	395	-67	-4.86%	1,380	27	47%	33	35	0%	14%	0%	12%	8	3
4 L3	T(16)	53	5	58	100%	0	4	-4	1038	56	1094	115	256	-141	-11.42%	1,235	20	59%	33	53	25%	31%	3%	12%	9	3
4 L4	T(24)	33	0	33	0%	1	1	0	1081	0	1081	145	268	-123	-10.22%	1,204	33	36%	7	10	0%	6%	0%	0%	8	0
4 L5	T(24)	39	1	40	100%	1	2	-1	822	20	842	134	171	-37	-4.21%	879	21	53%	43	27	0%	18%	0%	15%	6	2
4 L6	T(9)	55	0	55	0%	5	6	-1	1203	0	1203	314	296	18	1.52%	1,185	22	56%	19	117	50%	0%	0%	0%	11	5
		671	29	700	100%	23	31	-8	17112	517	17629	2647	3363	-716	-3.90%	18,345	26	47%	30	385	48%	10%	1%	8%	130	51



District Health Assessment for Multiple District 4 through June 2021

THE PRINTING	_				Clubs							Mem	bership	1			Member	Strength		Cancella	tion	Rep	oorts	Finance	Le	eadership
District N Name of		Active Clubs	Clubs in Status Quo				Cancelled Clubs		Members M	/lembers	Current Total Members Count		YTD (i Drop Ad	ncludes ctive and	YTD NetGrowth% (includes Active and Status Quo)	Months Ago	Average Member Count Per Club	% of Clubs with less than 20 members	Cancelle Club	d Lost Due to	% of Clubs Cancelled for Non-Financia I	% No MMR in 3 Months	% No Officer Report in 12 months	% of Clubs with balance 90+ days	Number of Zone Chairs Recorded	Number District of Officers Region Vacancies Chairs ** Recorded
5M 1		52	0	52	0%	2	1	1	1700	0	1700	125	153	-28	-1.62%	1,728	33	21%	47	11	100%	23%	0%	4%	4	0
5M 2		66	0	66	0%	1	0	1	2193	0	2193	155	263	-108	-4.69%	2,301	33	27%	0	0	0%	8%	0%	2%	8	0
5M 3	T(24)	35	1	36	100%	0	2	-2	1010	16	1026	26	113	-87	-7.82%	1,113	29	33%	41	27	100%	25%	0%	3%	7	0 2nd VDG
5M 4		53	1	54	100%	1	0	1	1444	25	1469	107	126	-19	-1.28%	1,488	27	30%	0	0	0%	30%	7%	4%	6	1 GST
5M 5		39	1	40	100%	2	2	0	1309	15	1324	169	181	-12	-0.90%	1,336	34	33%	26	14	100%	5%	0%	10%	7	0
5M 6	T(4)	35	1	36	100%	1	0	1	1214	20	1234	115	179	-64	-4.93%	1,298	35	33%	0	0	0%	8%	0%	3%	5	0 GLT
5M 7		52	0	52	0%	1	1	0	1709	0	1709	115	215	-100	-5.53%	1,809	33	21%	48	9	100%	17%	0%	0%	5	0 GLT,GMT,GS1
5M 8		71	1	72	100%	0	6	-6	2719	30	2749	182	395	-213	-7.19%	2,962	38	13%	22	91	100%	7%	0%	3%	7	0
5M 9		64	0	64	0%	2	1	1	2023	0	2023	247	250	-3	-0.15%	2,026	32	25%	21	22	100%	9%	0%	2%	8	0
5M 10	T(18)	26	1	27	100%	0	1	-1	763	7	770	65	116	-51	-6.21%	821	29	41%	48	16	100%	26%	0%	11%	8	3
5M 11		46	0	46	0%	1	0	1	1306	0	1306	76	115	-39	-2.90%	1,345	28	26%	0	0	0%	22%	2%	2%	9	0
		539	6	545	100%	11	14	-3	17390	113	17503	1382	2106	-724	-3.97%	18,227	32	26%	31	190	100%	15%	1%	3%	74	4



District Health Assessment for Multiple District 5 through June 2021

TATE	WATIONAL	Clubs										Meml	bership				Member	Strength	Cancella	ation	Re	ports	Finance	Le	eadership
	Status/ ct Number e of Months in Status *	Active Clubs	Clubs in Status Quo	Clubs	% Status Quo Clubs In Financia Suspension	Clubs	Cancelled Clubs	Net	Members In Active Clubs	Members	Current Total Members Count		Net YTD (in Drop Act	cludes ive and	YTD letGrowth% (includes Active and Status Quo)	Months Ago		% of Clubs with less than 20 members	Average Members Cancelled Lost Club Due to Age Cancelled Clubs	% of Clubs Cancelled for I Non-Financia I	% No MMR in 3 Months	% No Officer Report in 12 months	% of Clubs with balance 90+ days	Number of Zone Chairs Recorded	Number District of Officers Region Vacancies Chairs ** Recorded
5 NE	T(24)	52	0	52	0%	1	1	0	1152	0	1152	110	145	-35	-2.95%	1,187	22	48%	48 23	100%	35%	0%	2%	7	0
5 NW	T(24)	43	0	43	0%	1	1	0	1116	0	1116	137	134	3	0.27%	1,113	26	44%	39 14	100%	16%	0%	0%	6	2
5 SE	T(24)	40	1	41	100%	1	3	-2	1014	43	1057	59	129	-70	-6.21%	1,127	25	37%	45 27	33%	20%	7%	5%	7	0 GLT
5 SW	T(24)	31	0	31	0%	0	2	-2	673	0	673	36	90	-54	-7.43%	727	22	52%	65 10	0%	26%	0%	0%	8	1
		166	1	167	100%	3	7	-4	3955	43	3998	342	498	-156	-3.76%	4,154	24	45%	50 74	43%	25%	2%	2%	28	3



District Health Assessment for Multiple District 6 through June 2021

CATE	PWATIONAL	Clubs										Meml	pership				Member	Strength		Cancella	tion	Rej	oorts	Finance	Le	eadership	
	Status/ ct Number e of Months in Status *	Active Clubs	Clubs in Status Quo		% Status Quo Clubs n Financia Suspensior	Clubs	Cancelled Clubs	Net	Members In Active Clubs		Current Total Members Count		Net C YTD (inc Drop Activ	ludes ve and	YTD NetGrowth% (includes Active and Status Quo)	Months Ago	Average Member Count Per Club	% of Clubs with less than 20 members	Cancelle Club	d Lost Due to	% of Clubs Cancelled for Non-Financia I	% No MMR in 3 Months	% No Officer Report in 12 months	% of Clubs with balance 90+ days	Number of Zone Chairs Recorded	Number Di of Of Region Vac Chairs Recorded	fficers
6 NE	T(24)	41	0	41	0%	0	2	-2	843	0	843	76	148	-72	-7.87%	915	21	59%	53	3	100%	34%	22%	15%	2	2	
6 C	T(24)	28	0	28	0%	0	0	0	527	0	527	42	91	-49	-8.51%	576	19	71%	0	0	0%	18%	0%	0%	4	0 GST	
6 SE	T(24)	23	1	24	100%	0	0	0	523	17	540	25	73	-48	-8.16%	588	23	46%	0	0	0%	29%	4%	4%	4	0 1st VD	
6 W	T(24)	28	0	28	0%	0	0	0	710	0	710	56	119	-63	-8.15%	773	25	50%	0	0	0%	0%	0%	0%	6	VDG,G ,GST 4	GLT,GMT
		120	1	121	100%	0	2	-2	2603	3 17	2620	199	431	-232	-8.13%	2,852	22	57%	53	3	100%	21%	8%	6%	16	6	



District Health Assessment for Multiple District 7 through June 2021

To the second	TERNATIONAL	Clubs										Meml	pership				Member	Strength	Cancella	tion	Re	ports	Finance	Le	eadership
	Status/ rict Number ne of Months in Status *	Active Clubs	Clubs in Status Quo	Clubs	% Status Quo Clubs n Financia Suspensior	Clubs		Net	Current Members In Active Clubs	Members	Current Total Members Count		Neto YTD (inc Drop Acti	cludes ive and	YTD NetGrowth% (includes Active and Status Quo)	Months Ago		% of Clubs with less than 20 members	Average Members Cancelled Lost Club Due to Age Cancelled Clubs	% of Clubs Cancelled for Non-Financia I	% No MMR in 3 Months	% No Officer Report in 12 months	% of Clubs with balance 90+ days	Number of Zone Chairs Recorded	Number District of Officers Region Vacancies Chairs ** Recorded
7 L	T(24)	25	1	26	100%	0	1	-1	645	14	659	41	128	-87	-11.66%	746	26	46%	69 9	100%	19%	0%	4%	5	0
71	T(24)	31	0	31	0%	0	0	0	633	0	633	42	120	-78	-10.97%	711	20	58%	0 0	0%	26%	0%	3%	7	0
70	T(24)	25	1	26	100%	0	0	0	550	18	568	38	71	-33	-5.49%	601	22	65%	0 0	0%	38%	0%	8%	5	0
7 N	T(24)	27	1	28	100%	0	0	0	519	9	528	67	124	-57	-9.74%	585	19	50%	0 0	0%	46%	0%	11%	7	0
		108	3	111	100%	0	1	-1	2347	41	2388	188	443	-255	-9.65%	2,643	22	55%	69 9	100%	32%	0%	6%	24	0



District Health Assessment for Multiple District 8 through June 2021

	MTERNATIONAL .	Clubs										Mem	bership				Member	Strength	_	Cancella	tion	Rep	oorts	Finance	Le	adersh	ip
	Status/ strict Number ame of Months in Status *	Active Clubs	Clubs in Status Quo	Clubs	% Status Quo Clubs in Financia Suspension	Clubs	Cancelled Clubs	Net	Members In Active Clubs		Current Total Members Count	YTD Add	Net YTD (in Drop Act	cludes tive and	YTD NetGrowth% (includes Active and Status Quo)	Months Ago	Average Member Count Per Club	% of Clubs with less than 20 members	Cancelle Club	d Lost Due to	% of Clubs Cancelled for Non-Financia I	% No MMR in 3 Months	% No Officer Report in 12 months	% of Clubs with balance 90+ days	Number of Zone Chairs Recorded	Numbe of Region Chairs Recorde	Officers 1 Vacancies 2 **
8 L	T(24)	21	0	21	0%	0	0	0	663	0	663	41	105	-64	-8.80%	727	32	43%	0	0	0%	19%	0%	0%	5	1 2	nd VDG,GST
8 1	T(24)	22	1	23	100%	0	3	-3	467	12	479	22	132	-110	-18.68%	589	21	61%	77	75	33%	39%	13%	4%	0	١.	ind /DG,GLT,GMT GST
8 (T(24)	22	0	22	0%	0	3	-3	558	0	558	50	119	-69	-11.00%	627	25	41%	65	37	0%	64%	18%	5%	1	0 0	GLT,GMT,GST
8 1	T(24)	35	0	35	0%	0	1	-1	853	0	853	53	126	-73	-7.88%	926	24	54%	56	17	100%	23%	0%	3%	8	2 0	SST
8 8	T(24)	34	2	36	100%	1	0	1	941	14	955	90	72	18	1.92%	937	28	36%	0	0	0%	25%	0%	6%	4	0	
		134	3	137	100%	1	7	-6	3482	26	3508	256	554	-298	-7.83%	3,806	26	47%	69	129	29%	32%	5%	4%	18	3	



District Health Assessment for Multiple District 9 through June 2021

AMER	ATIONAL	Clubs										Mem	bership)			Member	Strength		Cancella	tion	Rep	oorts	Finance	Le	eadership
	Status/ et Number of Months in Status *	Active Clubs	Clubs in Status Quo		% Status Quo Clubs in Financia Suspensior	Clubs	Cancelled Clubs	Net	Members Me In Active In Clubs		Current Total Members Count	YTD Add	YTD (i Drop Ad	includes ctive and	YTD NetGrowth% (includes Active and Status Quo)	Months Ago	Average Member Count Per Club	% of Clubs with less than 20 members	Cancelle Club	Due to	% of Clubs Cancelled for Non-Financia I	% No MMR in 3 Months	% No Officer Report in 12 months	% of Clubs with balance 90+ days	Number of Zone Chairs Recorded	Number District of Officers Region Vacancies Chairs ** Recorded
9 EC	T(2)	43	0	43	3 0%	0	1	-1	1214	0	1214	59	168	-109	-8.24%	1,323	28	33%	37	12	100%	12%	0%	2%	6	3
9 MC	T(24)	42	0	42	2 0%	0	1	-1	892	0	892	52	112	-60	-6.30%	952	21	52%	58	1	0%	26%	0%	2%	0	0 DG,GLT,GMT, GST
9 NC	T(24)	39	0	39	0%	0	0	0	864	0	864	34	111	-77	-8.18%	941	22	56%	0	0	0%	36%	15%	3%	0	0 2nd VDG,GMT,GST
9 NE	T(1)	44	1	45	5 100%	0	1	-1	1203	27	1230	81	188	-107	-8.00%	1,337	27	49%	3	12	100%	16%	0%	4%	9	3
9 NW	T(24)	34	. 1	35	5 100%	0	1	-1	671	10	681	29	97	-68	-9.08%	749	20	51%	65	0	100%	46%	0%	6%	1	0 1st VDG,2nd VDG,GST
9 SE	T(24)	46	0	46	6 0%	0	2	-2	926	0	927	73	169	-96	-9.38%	1,023	20	59%	68	29	100%	20%	0%	2%	6	0
9 SW		50	1	51	1 100%	0	0	0	1286	19	1305	138	135	3	0.23%	1,302	26	53%	0	0	0%	18%	0%	6%	6	0 2nd VDG
		298	3	301	1 100%	0	6	-6	7056	56	7113	466	980	-514	-6.74%	7,627	24	50%	50	54	83%	24%	2%	4%	28	6



District Health Assessment for Multiple District 11 through June 2021

INTERNAT	IONAL	Clubs									Memb	pership				Member	Strength	1	Cancella	tion	Re	ports	Finance	Le	eadership	
Name	Status/ Number of Months in Status *	Active Clubs	Clubs in Status Quo	Clubs		Clubs	Clubs	Net	Current Members In Active Clubs	Members	Current Total Members Count		Net YTD (in Drop Act	cludes ive and	YTD NetGrowth% (includes Active and Status Quo)	Months Ago		% of Clubs with less than 20 members	Cancello Club	ed Lost Due to	% of Clubs Cancelled for Non-Financia I	% No MMR in 3 Months	% No Officer Report in 12 months	% of Clubs with balance 90+ days	Number of Zone Chairs Recorded	Number District of Officers Region Vacancies Chairs ** Recorded
11 A1	T(24)	33	3	36	100%	1	0	1	694	39	733	119	113	6	0.83%	727	21	58%	0	0	0%	11%	3%	11%	6	3
11 A2		38	0	38	0%	0	0	0	1338	0	1338	140	103	37	2.84%	1,301	35	29%	0	0	0%	13%	3%	0%	7	0 2nd VDG
11 B1	T(24)	44	0	44	0%	0	0	0	987	0	987	77	173	-96	-8.86%	1,083	22	48%	0	0	0%	25%	0%	5%	9	3 2nd VDG
11 B2	T(24)	35	0	35	0%	0	0	0	863	0	863	50	114	-64	-6.90%	927	25	40%	0	0	0%	17%	0%	0%	4	0 2nd VDG
11 C1	T(24)	29	0	29	0%	0	0	0	694	0	694	40	80	-40	-5.45%	734	24	59%	0	0	0%	0%	0%	0%	5	0
11 C2	T(24)	37	0	37	0%	3	0	3	846	0	846	115	102	13	1.56%	833	23	51%	0	0	0%	19%	0%	0%	5	0
11 D1	T(24)	37	1	38	100%	0	1	-1	1050	8	1058	93	177	-84	-7.36%	1,142	28	45%	11	8	100%	16%	0%	5%	6	7
11 D2		48	0	48	0%	3	0	3	1305	0	1305	172	139	33	2.59%	1,272	27	38%	0	0	0%	19%	0%	4%	4	2
11 E1	T(24)	33	5	38	100%	0	3	-3	854	71	925	87	167	-80	-7.96%	1,005	26	50%	62	60	33%	13%	18%	16%	5	0 2nd VDG
11 E2	T(24)	28	0	28	0%	0	2	-2	710	0	710	64	87	-23	-3.14%	733	25	54%	44	0	100%	4%	0%	0%	4	0
		362	9	371	100%	7	6	1	9341	118	9459	957	1255	-298	-3.05%	9,757	26	46%	47	68	67%	15%	2%	4%	55	15



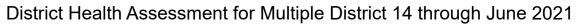
District Health Assessment for Multiple District 12 through June 2021

4	MERHATIONAL	Clubs							Meml	bership				Member	Strength	1	Cancella	tion	Re	ports	Finance	Le	eadership			
	Status/ strict Number ame of Months in Status	s	Clubs in Status Quo	i	% Status Quo Clubs in Financia Suspensio	Clubs		Net	Members In Active Clubs		Current Total Members Count	YTD Add	NetO YTD (inc Drop Acti	ludes ve and	YTD NetGrowth% (includes Active and Status Quo)	Months Ago	Average Member Count Per Club	% of Clubs with less than 20 members	Cancelle Club	d Lost Due to	% of Clubs Cancelled for Non-Financia I	% No MMR in 3 Months	% No Officer Report in 12 months	% of Clubs with balance 90+ days	Number of Zone Chairs Recorded	Number District of Officers Region Vacancies Chairs ** Recorded
12	L T(24)	35	0	35	0%	0	1	-1	694	0	694	72	116	-44	-5.96%	738	20	57%	72	11	0%	20%	0%	0%	8	0
12	I T(24)	36	0	36	0%	0	1	-1	855	0	855	66	126	-60	-6.56%	915	24	50%	65	9	0%	28%	0%	6%	0	0
12	O T(24)	37	0	37	0%	1	1	0	781	0	781	121	129	-8	-1.01%	789	21	70%	11	6	100%	32%	0%	3%	17	6 2nd VDG
12	N T(24)	41	0	41	0%	0	0	0	860	0	860	93	120	-27	-3.04%	887	21	56%	0	0	0%	15%	0%	0%	7	0
12	s T(24)	47	0	47	0%	1	2	-1	996	0	996	72	130	-58	-5.50%	1,054	21	55%	45	9	0%	34%	9%	2%	8	4
_		196	0	196	0%	2	5	-3	4186	5 0	4186	424	621	-197	-4.49%	4,383	21	58%	48	35	20%	26%	2%	2%	40	10



District Health Assessment for Multiple District 13 through June 2021

	MIERNATIONAL				Clubs							Mem	bership				Member	Strength		Cancella	tion	Rep	oorts	Finance	Le	eadership
	Status/ District Number Name of Months in Status *	Active Clubs	Clubs in Status Quo		% Status Quo Clubs in Financial Suspension	Clubs	Cancelled Clubs	Net	Members In Active Clubs		Current Total Members Count	YTD Add	Ne YTD (ir Drop Ac	ncludes tive and	YTD NetGrowth% (includes Active and Status Quo)	Member Count 12 Months Ago		% of Clubs with less than 20 members	Cancelle Club	d Lost Due to	% of Clubs Cancelled for Non-Financia I	% No MMR in 3 Months	% No Officer Report in 12 months	% of Clubs with balance 90+ days	Number of Zone Chairs Recorded	Number District of Officers Region Vacancies Chairs ** Recorded
,	13 OH1	52	0	52	2 0%	0	4	-4	1468	0	1468	46	141	-95	-6.08%	1,563	28	37%	81	34	100%	29%	0%	0%	7	0
	13 OH2	58	0	58	3 0%	3	0	3	1732	0	1732	177	197	-20	-1.14%	1,752	30	33%	0	0	0%	12%	0%	0%	8	4
	13 OH3	52	1	53	3 100%	0	2	-2	1356	9	1365	111	185	-74	-5.14%	1,439	26	51%	29	20	100%	13%	0%	4%	8	2 GMT
	13 OH4	53	0	53	3 0%	0	3	-3	1363	0	1363	95	213	-118	-7.97%	1,481	26	36%	36	56	100%	0%	0%	2%	10	1 2nd VDG
	13 OH5	49	1	50	100%	0	2	-2	1317	15	1332	99	146	-47	-3.41%	1,379	27	32%	39	27	50%	24%	0%	4%	7	0 2nd VDG
	13 OH6	57	0	57	7 0%	1	3	-2	1641	0	1641	154	197	-43	-2.55%	1,684	29	35%	57	35	100%	4%	0%	0%	9	2
	13 OH7	51	0	51	I 0%	0	2	-2	1261	0	1261	61	192	-131	-9.41%	1,392	25	51%	80	65	0%	29%	0%	0%	8	2
-		372	2	374	1 100%	4	16	-12	10138	24	10162	743	1271	-528	-4.94%	10,690	27	39%	56	237	81%	16%	0%	1%	57	11



WITERI TO SERVICE AND ADDRESS OF THE PARTY O	ATTOMAL				Clubs							Meml	bership			Member	Strength	1	Cancella	tion	Re	ports	Finance	Le	adership
	Status/ et Number of Months in Status *	Clubs		Clubs		Clubs		Net		Members	Current Total Members Count		YTD (include Drop Active ar		Months I Ago	Member	% of Clubs with less than 20 members	Cancelle Club	ed Lost Due to	% of Clubs Cancelled for Non-Financia I	% No MMR in 3 Months	% No Officer Report in 12 months	% of Clubs with balance 90+ days	Number of Zone Chairs Recorded	Number District of Officers Region Vacancies Chairs ** Recorded
14 A		57	6	63	100%	4	2	2	1344	105	1449	201	220 -1	1.29%	1,468	24	51%	49	37	50%	29%	6%	11%	9	0 GST
14 B	T(24)	32	0	32	0%	0	1	-1	712	0	712	49	98 -4	19 -6.44%	761	22	47%	81	16	0%	19%	0%	0%	5	0 2nd VDG
14 C	T(24)	42	2	44	100%	1	2	-1	1134	38	1172	108	140 -3	32 -2.66%	1,204	27	41%	67	42	0%	14%	2%	7%	8	0
14 D	T(1)	42	0	42	0%	0	4	-4	1249	0	1249	77	150 -7	73 -5.52%	1,322	30	33%	31	50	100%	2%	0%	0%	6	0
14 E	T(24)	34	0	34	0%	0	0	0	789	0	789	53	61	-8 -1.00%	797	23	47%	0	0	0%	21%	0%	6%	4	0
14 F	T(24)	38	0	38	0%	0	4	-4	1029	0	1029	54	135 -8	31 -7.30%	1,110	27	32%	46	40	100%	26%	0%	3%	6	4 2nd VDG
14 G		56	3	59	100%	4	2	2	1575	39	1614	204	198	6 0.37%	1,608	28	36%	37	29	100%	0%	0%	5%	9	0
14 H	T(24)	25	3	28	100%	0	1	-1	705	45	750	32	86 -	54 -6.72%	804	28	43%	77	20	0%	18%	0%	11%	0	0 2nd VDG
14 J	T(24)	26	0	26	0%	0	2	-2	716	0	716	40	121 -8	31 -10.16%	797	28	42%	71	49	50%	42%	0%	0%	8	0 2nd VDG
14 K	T(24)	31	1	32	100%	1	2	-1	744	7	751	48	97 -4	.e.13%	800	24	50%	7	19	100%	13%	3%	3%	7	0
14 L	T(24)	38	0	38	0%	1	1	0	924	0	924	88	142 -	54 -5.52%	978	24	50%	67	13	100%	26%	0%	3%	6	0 2nd VDG
14 M	T(24)	42	1	43	100%	1	2	-1	1022	6	1028	107	141 -3	34 -3.20%	1,062	24	40%	42	17	50%	21%	2%	2%	5	3
14 N	T(24)	37	0	37	0%	0	0	0	937	0	937	78	68	1.08%	927	25	43%	0	0	0%	19%	0%	0%	8	0 2nd VDG
14 P	T(24)	38	0	38	0%	0	1	-1	990	0	990	54	101 -4		1,037	26	32%	44	11	100%	13%	0%	3%	8	1
14 T	T(4)	42	0	42	0%	0	2	-2	1237	0	1237	63	148 -8	35 -6.43%	1,322	29	12%	64	24	0%	7%	0%	5%	5	0 2nd VDG
14 U	T(24)	29	2	31	100%	0	0	0	877	31	908	46	113 -6	67 -6.87%	975	30	35%	0	0	0%	26%	0%	13%	6	3
		I							I							I		1			1		l	I	



District Health Assessment for Multiple District 14 through June 2021

To.	TERNATIONAL P			C	Clubs							Memb	pership				Member	Strength		Cancella	tion	Rep	orts	Finance	Le	adershi	<u>) </u>
	Status/ rict Number ne of Months in Status *	Active Clubs	Clubs in Status Quo	Clubs		Clubs	Clubs	Net	Current Members I In Active I Clubs	/lembers	Current Total Members Count		Ne YTD (ii Drop Ac	ncludes tive and	YTD NetGrowth% (includes Active and Status Quo)	Count 12 Months Ago	Count	% of Clubs with less than 20 members	Cancelle Club	d Lost Due to	% of Clubs Cancelled for Non-Financia I	% No MMR in 3 Months	% No Officer Report in 12 months	% of Clubs with balance 90+ days	Number of Zone Chairs Recorded	Number of Region Chairs Recorded	Officers Vacancies **
14 W	T(24)	29	2	31	100%	0	0	0	591	28	619	42	59	-17	-2.67%	636	20	52%	0	0	0%	23%	0%	10%	12	0 GS	л
		638	20	658	100%	12	26	-14	16575	299	16874	1344	2078	-734	-4.17%	17,608	26	40%	48	367	65%	18%	1%	5%	112	11	



District Health Assessment for Multiple District 16 through June 2021

TIM	FRIIATIONAL				Clubs							Memb	bership)			Member	Strength		Cancella	tion	Re	ports	Finance	Le	adership
	Status/ ict Number ne of Months in Status *	Active Clubs	Clubs in Status Quo		% Status Quo Clubs in Financia Suspensior	Clubs	Cancelled Clubs	Net	Current Members I In Active I Clubs		Current Total Members Count	YTD Add	YTD (i Drop A	ncludes ctive and	YTD NetGrowth% (includes Active and Status Quo)	Months Ago	Member	% of Clubs with less than 20 members	Averag Cancelle Club Age	ed Lost Due to	% of Clubs Cancelled for Non-Financia I	% No MMR in 3 Months	% No Officer Report in 12 months	% of Clubs with balance 90+ days	Number of Zone Chairs Recorded	Number District of Officers Region Vacancies Chairs ** Recorded
16 N	T(1)	55	2	57	100%	0	3	-3	1238	15	1253	59	142	-83	-6.21%	1,336	23	54%	14	34	100%	33%	0%	7%	8	1
16 J		58	0	58	0%	1	2	-1	1420	0	1420	176	186	-10	-0.70%	1,430	24	47%	31	3	100%	3%	0%	2%	11	0
16 L		55	1	56	100%	1	4	-3	1381	17	1398	145	157	-12	-0.85%	1,410	25	52%	53	9	100%	20%	2%	7%	7	0
		168	3	171	100%	2	9	-7	4039	32	4071	380	485	-105	-2.51%	4,176	24	51%	35	46	100%	19%	1%	5%	26	1



District Health Assessment for Multiple District 17 through June 2021

MIERMATIONAL				Clubs							Mem	bership				Member	Strength		Cancella	tion	Re	ports	Finance	L(eadership
Status/ District Number Name of Months in Status *	Active Clubs	Clubs in Status Quo		% Status Quo Clubs in Financia Suspensior	Clubs		Net	Members In Active Clubs		Current Total Members Count	YTD Add	Ne YTD (ii Drop Ac	ncludes tive and	YTD NetGrowth% (includes Active and Status Quo)	Months Ago	Member	% of Clubs with less than 20 members	Cancello Club	ed Lost Due to	% of Clubs Cancelled for Non-Financia I	% No MMR in 3 Months	% No Officer Report in 12 months	% of Clubs with balance 90+ days	Number of Zone Chairs Recorded	Number District of Officers Region Vacancies Chairs ** Recorded
17 K	72	0	72	0%	0	0	0	1318	0	1318	101	128	-27	-2.01%	1,345	18	61%	0	0	0%	13%	0%	0%	12	4
17 A	73		73		0	2	-2	1492		1492	124	190	-66	-4.24%	1,558		60%	47	19	100%	15%	0%	0%	10	4
17 N	70	1	71	100%	0	1	-1	1421	5	1426	130	149	-19	-1.31%	1,445	20	61%	84	7	100%	28%	0%	1%	13	0
	215	1	216	100%	0	3	-3	4231	5	4236	355	467	-112	-2.58%	4,348	20	61%	59	26	100%	19%	0%	0%	35	8



District Health Assessment for Multiple District 18 through June 2021

In	PNATIONAL			(Clubs							Memb	ership				Member	Strength	Cancella	ation	Re	ports	Finance	Le	eadership
	Status/ ct Number e of Months in Status *	Active Clubs	Clubs in Status Quo	in	% Status Quo Clubs Financial Ispension	Clubs	Cancelled Clubs	Net	Current Members In Active Clubs	Members	Current Total Members Count		Net YTD (in Drop Act	cludes ive and	YTD NetGrowth% (includes Active and Status Quo)	Months Ago		% of Clubs with less than 20 members	Average Members Cancelled Lost Club Due to Age Cancelled Clubs	% of Clubs Cancelled for Non-Financia I	% No MMR in 3 Months	% No Officer Report in 12 months	% of Clubs with balance 90+ days	Number of Zone Chairs Recorded	Number District of Officers Region Vacancies Chairs ** Recorded
18 L	T(24)	41	2	43	100%	0	2	-2	1123	26	1149	90	166	-76	-6.20%	1,225	27	42%	67 32	0%	40%	14%	12%	7	1
18 I	T(24)	52	1	53	100%	2	2	0	1057	22	1079	233	248	-15	-1.37%	1,096	20	53%	50 22	50%	8%	0%	8%	10	0
18 O	T(24)	50	0	50	0%	3	1	2	1012	0	1012	154	161	-7	-0.69%	1,019	20	62%	84 9	100%	30%	8%	2%	8	0
18 N	T(24)	53	2	55	100%	0	3	-3	1146	11	1157	153	179	-26	-2.20%	1,183	22	65%	65 15	100%	18%	0%	7%	17	0
		196	5	201	100%	5	8	-3	4338	59	4397	630	754	-124	-2.74%	4,523	22	56%	64 78	63%	23%	5%	7%	42	1



District Health Assessment for Multiple District 20 through June 2021

MITERNAT	IONAL				Clubs							Meml	bership				Member	Strength		Cancella	tion	Rej	oorts	Finance	L	eadership
Name	Status/ Number of Months in Status *	Active Clubs	Clubs in Status Quo	Clubs			Cancelled Clubs	Net	Current Members In Active Clubs	Members	Current Total Members Count		Net@ YTD (inc Drop Acti	ludes ve and	YTD NetGrowth% (includes Active and Status Quo)	Months Ago		% of Clubs with less than 20 members	Cancelle Club	d Lost Due to	% of Clubs Cancelled for Non-Financia I	% No MMR in 3 Months	% No Officer Report in 12 months	% of Clubs with balance 90+ days	Number of Zone Chairs Recorded	Number District of Officers Region Vacancies Chairs ** Recorded
20 N		46	0	46	0%	1	2	-1	1254	. 0	1254	151	167	-16	-1.26%	1,270	27	33%	40	10	100%	17%	0%	0%	10	0
20 E1		40	0	40	0%	2	1	1	1289	0	1289	133	144	-11	-0.85%	1,300	32	28%	65	11	100%	20%	0%	0%	9	5
20 E2	T(24)	35	0	35	0%	1	1	0	877	0	877	82	93	-11	-1.24%	888	25	43%	32	7	100%	0%	0%	3%	7	4
20 W		50	0	50	0%	0	2	-2	1307	0	1307	61	203	-142	-9.80%	1,449	26	36%	38	54	100%	2%	2%	2%	8	3
20 Y	T(15)	50	0	50	0%	1	2	-1	1184	. 0	1184	83	97	-14	-1.17%	1,198	24	46%	66	13	100%	30%	0%	2%	7	0
20 O		49	1	50	100%	0	2	-2	1272	14	1286	71	179	-108	-7.75%	1,394	26	36%	58	13	50%	4%	2%	2%	3	4
20 R1	T(24)	29	1	30	100%	0	2	-2	734	10	744	41	102	-61	-7.58%	805	25	40%	5	13	0%	27%	3%	7%	3	0 2nd VDG
20 R2	T(24)	40	1	41	100%	0	1	-1	975	11	986	94	132	-38	-3.71%	1,024	24	56%	36	25	100%	37%	5%	7%	9	4
20 K1		74	2	76	100%	2	2	0	1890	28	1918	286	296	-10	-0.52%	1,928	26	34%	14	29	50%	24%	4%	13%	16	8
20 K2	T(24)	31	3	34	100%	0	1	-1	1066	15	1081	75	141	-66	-5.75%	1,147	34	32%	73	13	0%	15%	3%	12%	6	0
20 S	T(1)	41	3	44	100%	1	2	-1	1194	41	1235	74	163	-89	-6.72%	1,324	29	45%	42	21	100%	18%	0%	9%	5	0
		485	11	496	100%	8	18	-10	13042	2 119	13161	1151	1717	-566	-4.12%	13,727	27	39%	41	209	72%	18%	2%	5%	83	28



District Health Assessment for Multiple District 22 through June 2021

•	WTERNATIONAL .	Clubs										Mem	bership				Member	Strength		Cancella	tion	Re	ports	Finance	Le	ader	ship
	Status/ trict Number me of Months in Status *	Active Clubs	Clubs in Status Quo		% Status Quo Clubs in Financia Suspensior	Clubs		Net	Members In Active Clubs		Current Total Members Count	YTD Add	Net(YTD (inc Drop Acti	cludes ive and	YTD NetGrowth% (includes Active and Status Quo)	Months Ago	Average Member Count Per Club	% of Clubs with less than 20 members	Cancelle Club	e Members ed Lost Due to Cancelled Clubs	% of Clubs Cancelled for Non-Financia I	% No MMR in 3 Months	% No Officer Report in 12 months	% of Clubs with balance 90+ days	Number of Zone Chairs Recorded	Num O Reg Cha Reco	f Officers ion Vacancies irs **
22	A T(24)	26	0	26	0%	0	0	0	624	. 0	624	33	63	-30	-4.59%	654	24	50%	0	0	0%	23%	0%	4%	3	0	2nd VDG
22	3	46	1	47	100%	2	0	2	1281	21	1302	134	132	2	0.15%	1,300	28	40%	0	0	0%	9%	2%	11%	9	0	1st VDG,2nd VDG,GMT
22	T(12)	42	3	45	100%	0	1	-1	1132	32	1164	53	142	-89	-7.10%	1,253	27	51%	14	17	100%	16%	9%	11%	8	3	2nd VDG
22	T(13)	35	1	36	100%	0	0	0	1161	11	1172	115	157	-42	-3.46%	1,214	33	36%	0	0	0%	8%	3%	3%	6	0	
22	N	54	0	54	0%	0	3	-3	1652	0	1652	105	252	-147	-8.17%	1,799	31	33%	62	26	100%	4%	0%	0%	11	4	
		203	5	208	100%	2	4	-2	5850	64	5914	440	746	-306	-4.92%	6,220	29	41%	50	43	100%	11%	3%	6%	37	7	



District Health Assessment for Multiple District 23 through June 2021

To.	TRNATIONAL				Clubs							Memb	bership)			Member	Strength	l	Cancella	tion	Re	ports	Finance	Le	adership
	Status/ rict Number ne of Months in Status *	Active Clubs	Clubs in Status Quo		% Status Quo Clubs in Financial Suspensior	Clubs	Cancelled Clubs	Net	Current Members I In Active I Clubs		Current Total Members Count	YTD Add	YTD (i Drop A	ncludes ctive and	YTD NetGrowth% (includes Active and Status Quo)	Months Ago	Member	% of Clubs with less than 20 members	Cancelle Club Age	ed Lost Due to	% of Clubs Cancelled for Non-Financia I	% No MMR in 3 Months	% No Officer Report in 12 months	% of Clubs with balance 90+ days	Number of Zone Chairs Recorded	Number District of Officers Region Vacancies Chairs ** Recorded
23 A	T(1)	46	3	49	100%	0	0	0	1173	77	1250	71	118	-47	-3.62%	1,297	26	53%	0	0	0%	10%	0%	6%	15	0
23 B		53	0	53	0%	0	0	0	1749	0	1749	162	152	10	0.58%	1,739	33	28%	0	0	0%	4%	0%	2%	7	0
23 C		55	1	56	100%	0	0	0	1585	7	1592	105	221	-116	-6.79%	1,708	29	38%	0	0	0%	0%	0%	4%	12	4
		154	4	158	100%	0	0	0	4507	84	4591	338	491	-153	-3.23%	4,744	30	39%	0	0	0%	4%	0%	4%	34	4



District Health Assessment for Multiple District 24 through June 2021

TIM	ERHATIONAL T				Clubs							Memb	ership				Member	Strength		Cancella	tion	Re	ports	Finance	Le	eadership	_
	Status/ ict Number ne of Months in Status *	Active Clubs	Clubs in Status Quo		% Status Quo Clubs in Financial Suspension	Clubs	Cancelled Clubs	Net	Members M In Active I Clubs		Current Total Members Count	YTD Add	YTD (i Drop Ac	ncludes ctive and	YTD NetGrowth% (includes Active and Status Quo)	Months Ago	Member	% of Clubs with less than 20 members	Averag Cancelle Club Age	ed Lost Due to	% of Clubs Cancelled for Non-Financia I	% No MMR in 3 Months	% No Officer Report in 12 months	% of Clubs with balance 90+ days	Number of Zone Chairs Recorded	Number District of Officers Region Vacancie Chairs ** Recorded	•
24 C		59	0	59	0%	0	9	-9	1374	0	1374	118	205	-87	-5.95%	1,461	23	51%	63	78	100%	19%	3%	0%	13	4	
241		87	3	90	100%	0	2	-2	1904	33	1937	124	283	-159	-7.59%	2,096	22	54%	81	25	100%	10%	0%	7%	14	6 2nd VDG	
24 L		87	7	94	100%	1	2	-1	2425	68	2493	223	324	-101	-3.89%	2,594	28	49%	70	10	50%	11%	4%	10%	18	0	
		233	10	243	100%	1	13	-12	5703	101	5804	465	812	-347	-5.64%	6,151	25	51%	67	113	92%	12%	2%	6%	45	10	•



District Health Assessment for Multiple District 25 through June 2021

(WIERNATION!	<u>_</u>				Clubs							Mem	bership	ı			Member	Strength		Cancella	tion	Rep	oorts	Finance	Le	eadership
	istrict N Name of		Active Clubs	Clubs in Status Quo			Clubs		Net		Members	Current Total Members Count		YTD (in	ncludes ctive and	YTD NetGrowth% (includes Active and Status Quo)	Member Count 12 Months Ago	Average Member Count Per Club	% of Clubs with less than 20 members	Average Cancelle Club Age	ed Lost Due to	% of Clubs Cancelled for Non-Financia I	% No MMR in 3 Months	% No Officer Report in 12 months	% of Clubs with balance 90+ days	Number of Zone Chairs Recorded	Number District of Officers Region Vacancies Chairs ** Recorded
2	5 A	T(13)	49	0	49	0%	0	1	-1	1198	0	1198	96	141	-45	-3.62%	1,243	24	47%	37	0	100%	0%	0%	2%	9	0
2	5 B	T(24)	47	1	48	100%	0	1	-1	1041	16	1057	77	176	-99	-8.56%	1,156	22	48%	99	28	100%	15%	2%	2%	6	0
2	5 C		53	2	55	100%	0	0	0	1324	42	1366	104	159	-55	-3.87%	1,421	25	53%	0	0	0%	11%	2%	4%	6	0
2	5 D	T(24)	37	2	39	100%	0	2	-2	1154	21	1175	97	114	-17	-1.43%	1,192	31	38%	37	31	50%	18%	3%	10%	6	1 2nd VDG
2	5 E		56	0	56	0%	1	6	-5	1297	0	1297	137	214	-77	-5.60%	1,374	23	43%	33	62	100%	14%	0%	0%	13	0
2	5 F		60	0	60	0%	0	0	0	1406	0	1406	65	166	-101	-6.70%	1,507	23	43%	0	0	0%	17%	0%	0%	0	0
2	5 G	T(1)	48	0	48	0%	0	2	-2	1249	0	1249	81	155	-74	-5.59%	1,323	26	44%	76	19	100%	8%	0%	0%	6	0 2nd VDG,GMT
_			350	5	355	100%	1	12	-11	8669	79	8748	657	1125	-468	-5.08%	9,216	25	45%	47	140	92%	12%	1%	2%	46	1



District Health Assessment for Multiple District 26 through June 2021

	MTERNATI	OWAL				Clubs							Meml	pership				Member	Strength		Cancella	tion	Rep	oorts	Finance	Le	adership
	Name o	Status/ Number of Months n Status *	Active Clubs	Clubs in Status Quo		% Status Quo Clubs in Financial Suspension	Clubs	Cancelled Clubs	Net	Current Members In Active Clubs		Current Total Members Count		Net YTD (in Drop Act	cludes ive and	YTD NetGrowth% (includes Active and Status Quo)	Member Count 12 Months Ago		% of Clubs with less than 20 members	Cancelle Club	d Lost Due to	% of Clubs Cancelled for Non-Financia I	% No MMR in 3 Months	% No Officer Report in 12 months	% of Clubs with balance 90+ days	Number of Zone Chairs Recorded	Number District of Officers Region Vacancies Chairs ** Recorded
2	6 M1	T(24)	38	0	38	0%	0	1	-1	1049	0	1049	107	117	-10	-0.94%	1,059	28	53%	20	11	100%	32%	0%	3%	8	0
2	6 M2	T(15)	37	1	38	100%	0	1	-1	1194	5	1199	99	118	-19	-1.56%	1,218	32	32%	41	0	100%	11%	0%	3%	8	0
2	6 M3	T(24)	52	2	54	100%	0	1	-1	1119	31	1150	66	132	-66	-5.43%	1,216	22	50%	37	7	0%	31%	0%	6%	8	0 2nd VDG
2	6 M4	T(24)	55	0	55	0%	0	1	-1	1111	0	1111	65	154	-89	-7.42%	1,200	20	53%	45	12	100%	38%	9%	4%	7	0 2nd VDG
2	6 M5	T(24)	43	1	44	100%	0	4	-4	937	7	944	71	185	-114	-10.78%	1,058	22	55%	34	52	50%	27%	0%	2%	4	0
2	6 M6	T(24)	36	3	39	100%	0	1	-1	797	38	835	100	141	-41	-4.68%	876	22	49%	81	17	100%	15%	13%	15%	6	0 2nd VDG
2	6 M7	T(1)	33	3	36	100%	0	1	-1	1204	67	1271	58	118	-60	-4.51%	1,331	36	42%	82	8	100%	31%	0%	8%	0	0
_			294	10	304	100%	0	10	-10	7411	148	7559	566	965	-399	-5.01%	7,958	26	48%	44	107	70%	27%	3%	6%	41	0



District Health Assessment for Multiple District 27 through June 2021

INTERNATIONIS				Clubs							Mem	bership				Member	Strength		Cancellat	ion	Rej	oorts	Finance	Le	eadership
Status/ District Number Name of Months in Status *	Active Clubs	Clubs in Status Quo	Clubs		Clubs	Cancelled Clubs	Net	Current Members In Active Clubs	Members	Current Total Members Count		Ne YTD (ii Drop Ac	ncludes tive and	YTD NetGrowth% (includes Active and Status Quo)	Months Ago	Average Member Count Per Club	% of Clubs with less than 20 members	Cancelle Club	Due to	% of Clubs Cancelled for Ion-Financia	% No MMR in 3 Months	% No Officer Report in 12 months	% of Clubs with balance 90+ days	Number of Zone Chairs Recorded	Number District of Officers Region Vacancies Chairs ** Recorded
27 A1	50	1	51	100%	1	2	-1	1845	13	1858	206	168	38	2.09%	1,820	37	29%	3	21	50%	2%	0%	2%	9	0
27 A2	39	1	40	100%	0	1	-1	1320	30	1350	101	158	-57	-4.05%	1,407	34	23%	45	11	100%	8%	0%	3%	7	5
27 B1	63	0	63	0%	0	1	-1	1840	0	1840	159	169	-10	-0.54%	1,850	29	35%	3	0	100%	5%	0%	0%	11	0
27 B2	67	0	67	0%	2	1	1	2183	0	2183	229	225	4	0.18%	2,179	33	28%	62	13	100%	3%	0%	0%	8	0 2nd VDG
27 C1	52	0	52	0%	1	1	0	1384	0	1384	109	145	-36	-2.54%	1,420	27	27%	71	23	100%	12%	0%	2%	10	1
27 C2	41	0	41	0%	2	0	2	1379	0	1379	227	144	83	6.40%	1,296	34	27%	0	0	0%	5%	0%	0%	8	0 2nd VDG
27 D1	61	0	61	0%	3	0	3	2144	0	2144	224	186	38	1.80%	2,106	35	21%	0	0	0%	8%	0%	0%	12	0
27 D2	48	0	48	0%	0	0	0	1501	0	1501	109	175	-66	-4.21%	1,567	31	29%	0	0	0%	10%	0%	2%	9	5
27 E1	46	0	46	0%	1	0	1	1456	0	1456	94	202	-108	-6.91%	1,564	32	24%	0	0	0%	24%	2%	4%	7	2 2nd VDG
27 E2	45	0	45	0%	0	0	0	1595	0	1595	99	137	-38	-2.33%	1,633	35	27%	0	0	0%	22%	0%	0%	2	6 2nd VDG
	512	2	514	100%	10	6	4	16647	43	16690	1557	1709	-152	-0.90%	16,842	33	27%	31	68	83%	9%	0%	1%	83	19



District Health Assessment for Multiple District 28 through June 2021

To the second	TERNATIONAL	Clubs										Meml	bership				Member	Strength		Cancellat	tion	Rep	ports	Finance	Le	eadership	
	Status/ rict Number ne of Months in Status *	Active Clubs	Clubs in Status Quo		% Status Quo Clubs in Financial Suspensior	Clubs	Cancelled Clubs	Net	Current Members In Active Clubs	Members	Current Total Members Count	YTD Add	Net YTD (in Drop Act	cludes ive and	YTD NetGrowth% (includes Active and Status Quo)	Months Ago	Member	% of Clubs with less than 20 members	Cancelle Club	d Lost Due to	% of Clubs Cancelled for Non-Financia I	% No MMR in 3 Months	% No Officer Report in 12 months	% of Clubs with balance 90+ days	Number of Zone Chairs Recorded		District Officers /acancies **
28 U	T(24)	27	0	27	0%	0	1	-1	421	0	421	18	61	-43	-9.27%	464	16	78%	69	14	0%	44%	0%	0%	6	0	
28 T	T(24)	25	1	26	100%	0	0	0	517	13	530	17	53	-36	-6.36%	566	21	50%	0	0	0%	54%	0%	8%	1	0	
		52	1	53	100%	0	1	-1	938	13	951	35	114	-79	-7.67%	1,030	18	64%	69	14	0%	49%	0%	4%	7	0	



District Health Assessment for Multiple District 29 through June 2021

	WIERNATICO	MAL	Clubs							_			Meml	bership)			Member	Strength		Cancella	tion	Rep	oorts	Finance	Le	eadership
	District Name o	Status/ Number of Months n Status *	Active Clubs	Clubs in Status Quo		,, , , , , , , , , , , , , , , , , , , ,	Clubs		Net	Current Members In Active Clubs	Members		YTD Add	YTD (i Drop A	includes ctive and	YTD NetGrowth% (includes Active and Status Quo)	Months Ago		% of Clubs with less than 20 members	Cancelle Club	d Lost Due to	% of Clubs Cancelled for Non-Financia I	% No MMR in 3 Months	% No Officer Report in 12 months	% of Clubs with balance 90+ days	Number of Zone Chairs Recorded	Number District of Officers Region Vacancies Chairs ** Recorded
2	29 L	T(23)	52	1	53	3 100%	0	1	-1	1138	3 4	1142	82	134	-52	-4.36%	1,194	22	60%	8	6	0%	2%	0%	4%	7	0
2	29 C	T(24)	55	1	56	6 100%	1	1	0	1072	· 4	1076	85	115	-30	-2.71%	1,106	19	55%	73	12	100%	0%	0%	4%	9	1 1st VDG
2	29 I		56	0	56	6 0%	0	0	0	1501	0	1501	124	135	-11	-0.73%	1,512	27	38%	0	0	0%	11%	0%	0%	8	0
-			163	2	16	5 100%	1	2	-1	371	1 8	3719	291	384	-93	-2.44%	3,812	23	51%	40	18	50%	4%	0%	2%	24	1



District Health Assessment for Multiple District 30 through June 2021

	WIERWATION A				Clubs							Memb	ership)			Member	Strength		Cancellat	tion	Rep	oorts	Finance	Le	adership	1
	Status District Numbe Name of Montl in Status	Clubs		Clubs		Clubs		Net		Members			YTD (i Drop A	includes ctive and	YTD NetGrowth% (includes Active and Status Quo)	Months Ago	Member		Cancelle Club	d Lost Due to	% of Clubs Cancelled for Non-Financia I	% No MMR in 3 Months	% No Officer Report in 12 months	% of Clubs with balance 90+ days	Number of Zone Chairs Recorded	of	Officers Vacancies **
:	30 M T(24	4	8 0	48	3 0%	0	3	-3	889	0	889	92	116	-24	-2.63%	913	19	65%	51	0	100%	33%	0%	4%	11	0 GLT	<u> </u>
;	30 S T(24	4	0 3	43	3 100%	0	2	-2	822	39	861	78	161	-83	-8.79%	944	21	60%	49	9	100%	28%	9%	9%	8	0 GLT	r,GMT,GST
		88	3	91	I 100%	0	5	-5	1711	39	1750	170	277	-107	-5.76%	1,857	20	63%	50	9	100%	31%	4%	7%	19	0	



District Health Assessment for Multiple District 31 through June 2021

· ·	MIERNATIONAL				Clubs							Memb	ership				Member	Strength	1	Cancella	tion	Rej	oorts	Finance	Le	eadership
	Status/ strict Number ame of Months in Status *	Active Clubs	Clubs in Status Quo		% Status Quo Clubs in Financia Suspensior	Clubs I	Cancelled Clubs	Net	Members In Active Clubs		Current Total Members Count		YTD (in	ncludes ctive and	YTD NetGrowth% (includes Active and Status Quo)	Months Ago	Member	% of Clubs with less than 20 members		ed Lost Due to	% of Clubs Cancelled for Non-Financia I	% No MMR in 3 Months	% No Officer Report in 12 months	% of Clubs with balance 90+ days	Number of Zone Chairs Recorded	Number District of Officers Region Vacancies Chairs ** Recorded
31	L T(24)	53	2	55	100%	0	3	-3	844	39	883	46	170	-124	-12.31%	1,007	16	73%	46	23	67%	24%	9%	5%	10	2
31	I T(24)	50	0	50	0%	0	3	-3	966	0	966	70	177	-107	-9.97%	1,073	19	60%	48	35	100%	16%	0%	4%	7	0
31	O T(24)	53	0	53	0%	1	1	0	1115	0	1115	146	128	18	1.64%	1,097	21	53%	79	10	100%	15%	0%	0%	11	0 GLT,GMT,GST
31	N T(24)	51	4	55	100%	0	2	-2	915	100	1015	102	133	-31	-2.96%	1,046	18	71%	23	4	50%	18%	0%	11%	10	4
31	s T(24)	49	1	50	100%	1	2	-1	953	16	971	95	140	-45	-4.43%	1,016	19	60%	37	31	50%	26%	4%	8%	13	7 GMT
		256	7	263	100%	2	11	-9	4793	155	4950	459	748	-289	-5.52%	5,239	19	63%	44	103	73%	20%	3%	6%	51	13



District Health Assessment for Multiple District 32 through June 2021

MIERMATIONIA				Clubs							Meml	bership				Member	Strength		Cancella	tion	Rep	oorts	Finance	Le	eadership	
Status/ District Number Name of Months in Status *	Active Clubs	Clubs in Status Quo		% Status Quo Clubs in Financia Suspensior	Clubs		Net	Current Members I In Active Clubs	Members		YTD Add	Net YTD (in Drop Act	cludes tive and	YTD NetGrowth% (includes Active and Status Quo)	Months Ago	Member	% of Clubs with less than 20 members	Cancelle Club	d Lost Due to	% of Clubs Cancelled for Non-Financia I	% No MMR in 3 Months	% No Officer Report in 12 months	% of Clubs with balance 90+ days	Number of Zone Chairs Recorded	of Offi Region Vaca	strict ficers ancies
32 C	60	0	60	0%	0	1	-1	1388	0	1388	141	159	-18	-1.28%	1,406	23	53%	69	14	100%	22%	0%	0%	7	0	
32 S	61	3	64	100%	1	4	-3	1603	41	1644	203	269	-66	-3.86%	1,710	26	52%	59	29	100%	19%	0%	8%	10	0 GLT	
	121	3	124	100%	1	5	-4	2991	41	3032	344	428	-84	-2.70%	3,116	25	52%	61	43	100%	20%	0%	4%	17	0	



District Health Assessment for Multiple District 33 through June 2021

4	WTERNATION R.	Clubs										Meml	bership	ı			Member	Strength		Cancella	tion	Re	ports	Finance	L	eadership	<u> </u>
	Status/ trict Number ime of Months in Status *	Active Clubs	Clubs in Status Quo		% Status Quo Clubs in Financia Suspensio	Clubs I	Cancelled Clubs	Net	Members In Active Clubs		Current Total Members Count		YTD (i Drop Ad	ncludes ctive and	YTD NetGrowth% (includes Active and Status Quo)	Months Ago	Member	% of Clubs with less than 20 members		ed Lost Due to	% of Clubs Cancelled for Non-Financia I	% No MMR in 3 Months	% No Officer Report in 12 months	% of Clubs with balance 90+ days	Number of Zone Chairs Recorded		District Officers Vacancies **
33	Y T(24)	34	1	35	100%	0	1	-1	852	8	860	35	87	-52	-5.70%	912	25	46%	4	0	100%	40%	0%	3%	11	0 2nd VD0 ,GS	G,GLT,GMT
33	A	44	1	45	100%	0	1	-1	1251	5	1256	52	159	-107	-7.85%	1,363	28	36%	52	17	100%	11%	2%	4%	8	4	
33	N T(24)	39	0	39	0%	0	1	-1	1134	0	1134	37	113	-76	-6.28%	1,210	29	33%	10	5	100%	18%	5%	3%	7	0	
33	K	47	0	47	0%	0	0	0	1608	0	1608	113	209	-96	-5.63%	1,704	34	32%	0	0	0%	15%	2%	0%	9	5	
33	S	49	0	49	0%	2	1	1	1617	0	1617	183	182	1	0.06%	1,616	33	35%	13	1	100%	10%	0%	2%	14	4	
		213	2	215	100%	2	4	-2	6462	13	6475	420	750	-330	-4.85%	6,805	30	36%	20	23	100%	18%	2%	2%	49	13	



District Health Assessment for Multiple District 34 through June 2021

To.	TERNATIONAL				Clubs				_			Memb	bership				Member	Strength		Cancellat	tion	Re	ports	Finance	Le	adership
	Status/ rict Number ne of Months in Status *	Active Clubs	Clubs in Status Quo		% Status Quo Clubs in Financial Suspensior	Clubs	Cancelled Clubs	Net	Members I In Active I Clubs		Current Total Members Count	YTD Add	Net YTD (in Drop Act	cludes tive and	YTD NetGrowth% (includes Active and Status Quo)	Months Ago	Member	% of Clubs with less than 20 members	Average Cancelle Club Age	d Lost Due to	% of Clubs Cancelled for Non-Financia I	% No MMR in 3 Months	% No Officer Report in 12 months	% of Clubs with balance 90+ days	Number of Zone Chairs Recorded	Number District of Officers Region Vacancies Chairs ** Recorded
34 A	T(24)	40	1	41	100%	1	5	-4	1029	16	1045	188	213	-25	-2.34%	1,070	26	54%	32	60	80%	29%	2%	5%	12	4
34 B 34 C	(= .)		0	37 38	0% 100%	1	3	-2 -2	785 973	0	785 978	130 109	105 182	25 -73	3.29% -6.95%	760 1,051		49% 47%	79	28 13	67% 67%	30% 16%	0% 3%	3% 5%	10 9	2 GLT
	()		-			_		_								1,000										-
		114	2	116	100%	3	11	-8	2787	21	2808	427	500	-73	-2.53%	2,881	25	50%	43	101	73%	25%	2%	4%	31	6



District Health Assessment for Multiple District 35 through June 2021

TATE	WATIONAL				Clubs							Mem	bership				Member	Strength		Cancella	tion	Re	ports	Finance	L	eadership
Distri Nam	Status/ ct Number e of Months in Status *	Clubs in Clubs Quo Clubs Clubs s Status Clubs * Quo in Financial Suspension						Net	1	Members	Current Total Members Count		Net(YTD (inc Drop Acti	cludes ve and	YTD NetGrowth% (includes Active and Status Quo)	Months Ago	Member	% of Clubs with less than 20 members	Cancelled Club	d Lost Due to	% of Clubs Cancelled for Non-Financia I	% No MMR in 3 Months	% No Officer Report in 12 months	% of Clubs with balance 90+ days	Number of Zone Chairs Recorded	Number Distric of Officer Region Vacanci Chairs ** Recorded
35 L	T(24)	62	2	64	100%	6	1	5	1203	35	1238	410	249	161	14.95%	1,077	19	58%	71	24	100%	28%	0%	6%	12	4
35 I	T(14)	45	1	46	100%	0	1	-1	1120	14	1134	161	254	-93	-7.58%	1,227	25	48%	3	11	100%	7%	0%	7%	8	0
35 O	T(14)	52	0	52	0%	2	2	0	1226	0	1226	324	279	45	3.81%	1,181	24	48%	17	17	100%	17%	0%	2%	7	0
35 N		55	0	55	0%	0	3	-3	1299	0	1299	309	238	71	5.78%	1,228	24	51%	60	22	67%	18%	2%	5%	12	2
		214	3	217	100%	8	7	1	4848	49	4897	1204	1020	184	3.90%	4,713	23	52%	41	74	86%	18%	0%	5%	39	6



District Health Assessment for Multiple District 38 through June 2021

THIS CAN	FRIATIONAL	Clubs										Meml	pership				Member	Strength	. (Cancellat	tion	Rep	oorts	Finance	Le	aders	hip
	Status/ ict Number ne of Months in Status *	Active Clubs	Clubs in Status Quo	ir	% Status Quo Clubs n Financia uspension	Clubs	Cancelled Clubs	Net	Members In Active Clubs		Current Total Members Count		Neto YTD (inc Drop Acti	cludes ive and	YTD letGrowth% (includes Active and Status Quo)	Months Ago		% of Clubs with less than 20 members	Cancelled Club	d Lost Due to	% of Clubs Cancelled for Non-Financia I	% No MMR in 3 Months	% No Officer Report in 12 months	% of Clubs with balance 90+ days	Number of Zone Chairs Recorded	Numl of Regi Chai Recor	Officers on Vacancies rs **
38 L	T(24)	38	0	38	0%	0	0	0	795	0	795	47	74	-27	-3.28%	822	21	47%	0	0	0%	11%	0%	0%	6	1	1st VDG,2nd VDG,GLT,GMT .GST
38 I	T(24)	33	0	33	0%	0	2	-2	791	0	791	42	84	-42	-5.04%	833	24	48%	61	10	100%	3%	0%	0%	7	0	2nd VDG
38 O	T(24)	24	0	24	0%	0	1	-1	769	0	769	61	74	-13	-1.66%	782	32	42%	55	8	100%	13%	0%	4%	4	0	GMT
38 N	T(24)	28	0	28	0%	0	1	-1	698	0	698	36	52	-16	-2.24%	714	25	50%	18	3	100%	14%	0%	0%	5	0	GST
		123	0	123	0%	0	4	-4	3053	3 0	3053	186	284	-98	-3.11%	3,151	25	47%	49	21	100%	10%	0%	1%	22	1	



District Health Assessment for Multiple District 39 through June 2021

To the second	TERNATION A				Clubs				_			Meml	bership				Member	Strength	_	Cancellat	tion	Rep	oorts	Finance	Le	eadership
	Status/ rict Number ne of Months in Status *	Active Clubs	Clubs in Status Quo		% Status Quo Clubs in Financia Suspensior	Clubs	Cancelled Clubs	Net	Current Members In Active Clubs		Current Total Members Count	YTD Add	YTD (in	ncludes tive and	YTD NetGrowth% (includes Active and Status Quo)	Months Ago	Member	% of Clubs with less than 20 members	Cancelle Club	d Lost Due to	% of Clubs Cancelled for Non-Financia I	% No MMR in 3 Months	% No Officer Report in 12 months	% of Clubs with balance 90+ days	Number of Zone Chairs Recorded	Number District of Officers Region Vacancies Chairs ** Recorded
39 V	T(24)	31	1	32	100%	0	3	-3	769	59	828	58	113	-55	-6.23%	883	25	31%	18	22	67%	38%	0%	9%	6	1
39 E	T(24)	23	0	23	0%	1	0	1	395	0	395	43	46	-3	-0.75%	398	17	70%	0	0	0%	39%	0%	0%	6	0 2nd VDG
_		54	1	55	100%	1	3	-2	1164	59	1223	101	159	-58	-4.53%	1,281	23	47%	18	22	67%	38%	0%	5%	12	1



District Health Assessment for Multiple District 43 through June 2021

CAPTER MATIONAL P				Clubs							Mem	bership)			Member	Strength		Cancella	tion	Rep	oorts	Finance	Le	eadership	
Status/ District Number Name of Months in Status *	Active Clubs	Clubs in Status Quo		% Status Quo Clubs in Financia Suspensior	Clubs		Net	Current Members In Active Clubs	Members		YTD Add	YTD (i Drop A	includes ctive and	YTD NetGrowth% (includes Active and Status Quo)	Months Ago	Member	% of Clubs with less than 20 members	Cancelle Club	d Lost Due to	% of Clubs Cancelled for Non-Financia I	% No MMR in 3 Months	% No Officer Report in 12 months	% of Clubs with balance 90+ days	Number of Zone Chairs Recorded		District Officers /acancies **
District 43 K	66	3	69	100%	0	1	-1	1819	52	1871	149	232	-83	-4.25%	1,954	28	42%	37	6	0%	22%	1%	7%	9	4	
43 Y	82	1	83	100%	0	6	-6	1766	20	1786	128	275	-147	-7.60%	1,933	22	55%	50	73	33%	36%	4%	2%	10	4	
	148	4	152	100%	0	7	-7	3585	72	3657	277	507	-230	-5.92%	3,887	25	49%	48	79	29%	30%	3%	5%	19	8	



District Health Assessment for Multiple District 44 through June 2021

•	WIERNATIONAL P	Clubs										Meml	bership				Member	Strength		Cancella	tion	Rep	orts	Finance	Le	eadersh	iip
	Status/ strict Number ame of Months in Status *	Active Clubs	Clubs in Status Quo			Clubs		Net	Current Members In Active Clubs	Members	Current Total Members Count	YTD Add	Ne YTD (ii Drop Ac	ncludes tive and	YTD NetGrowth% (includes Active and Status Quo)	Months Ago	Member	% of Clubs with less than 20 members	Cancelle Club	d Lost Due to	% of Clubs Cancelled for Non-Financia I	% No MMR in 3 Months	% No Officer Report in 12 months	% of Clubs with balance 90+ days	Number of Zone Chairs Recorded	Numbe of Region Chairs Recorde	Officers n Vacancies s **
44	N T(24)	40	3	43	100%	0	0	0	1032	16	1048	106	152	-46	-4.20%	1,094	26	44%	0	0	0%	16%	2%	7%	7	0 2	2nd VDG
44	H T(24)	38	0	38	0%	0	1	-1	1183	0	1183	129	124	5	0.42%	1,178	31	45%	5	13	100%	16%	3%	3%	7	0	
		78	3	81	100%	0	1	-1	2215	16	2231	235	276	-41	-1.80%	2,272	29	44%	5	13	100%	16%	2%	5%	14	0	



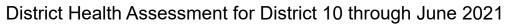
District Health Assessment for Multiple District 51 through June 2021

AVIERNIA!	IONAL P	Clubs										Meml	pership				Member	Strength		Cancella	tion	Re	oorts	Finance	Le	eadership
Name	Status/ Number of Months in Status *	Active Clubs	Clubs in Status Quo		% Status Quo Clubs in Financia Suspensior	Clubs		Net	Members In Active Clubs		Current Total Members Count		YTD (inclue Drop Active	owth Ne ides (i and A	YTD etGrowth% includes active and atus Quo)	Member Count 12 Months Ago	Member	% of Clubs with less than 20 members	Cancello Club Age	ed Lost Due to	% of Clubs Cancelled for Non-Financia I	% No MMR in 3 Months	% No Officer Report in 12 months	% of Clubs with balance 90+ days	Number of Zone Chairs Recorded	Number District of Officers Region Vacancies Chairs ** Recorded
51 O		44	1	45	100%	1	3	-2	1606	7	1613	209	145	64	4.13%	1,549	37	18%	39	40	33%	0%	2%	13%	9	4
51 E 51 C	T(24)		-	31 28	100% 0%	1	2 0	-1 0	617 840		665 840	68 91	124 81	-56 10	-7.77% 1.20%	721 830		55% 36%	0	48	0% 0%	3% 4%	0% 0%	23%	6	1 0
		100	4	104	100%	2	5	-3	3063	3 55	3118	368	350	18	0.58%	3,100	31	34%	24	88	20%	2%	1%	13%	22	5



District Health Assessment for Multiple District 60 through June 2021

CHTERNATIONIS .				Clubs							Meml	bership)			Member	Strength		Cancella	tion	Rep	oorts	Finance	Le	eadership	
Status/ District Number Name of Months in Status *	Active Clubs	Clubs in Status Quo		% Status Quo Clubs in Financial Suspensior	Clubs		Net	Current Members In Active Clubs	Members	Current Total Members Count	YTD Add	YTD (i	includes ctive and	YTD NetGrowth% (includes Active and Status Quo)	Months Ago	Member	% of Clubs with less than 20 members	Cancelle Club	d Lost Due to	% of Clubs Cancelled for Non-Financia I	% No MMR in 3 Months	% No Officer Report in 12 months	% of Clubs with balance 90+ days	Number of Zone Chairs Recorded		District Officers /acancies
60 A	53	5	58	80%	0	1	-1	1538	80	1618	204	150	54	3.45%	1,564	29	19%	31	17	0%	3%	0%	14%	9	4	
60 B	59	1	60	100%	0	0	0	1950	26	1976	255	106	149	8.16%	1,827	33	12%	0	0	0%	0%	0%	12%	11	4	
	112	6	118	83%	0	1	-1	3488	106	3594	459	256	203	5.99%	3,391	32	15%	31	17	0%	2%	0%	13%	20	8	



To the second	TERNATIONAL			Clubs	1						Meml	bership				Member	Strength		Cancella	tion	Rep	oorts	Finance	Le	adership	
	Status/ rict Number ne of Months in Status *	Active Clubs	Clubs in Status Quo	Total % Stat Clubs Quo Clubs in Finan Suspens	Clubs cial		Net	Members In Active	Members	Current Total Members Count	YTD Add	YTD (incl Drop Activ	rowth N udes e and	YTD letGrowth% (includes Active and Status Quo)	Count 12 Months Ago		% of Clubs with less than 20 members	Cancelle Club	ed Lost Due to	% of Clubs Cancelled for Non-Financia I	% No MMR in 3 Months	% No Officer Report in 12 months	% of Clubs with balance 90+ days	Number of Zone Chairs Recorded		District Officers acancies
10	T(1)	50	2	52 100%	(3	-3	1249	47	1296	73	146	-73	-5.33%	1,369	25	42%	71	20	100%	29%	0%	8%	10	0	
		50	2	52 100%	C	3	٦-	1249	47	1296	73	146	-73	-5.33%	1,369	26	42%	71	20	100%	29%	0%	8%	10	0	



District Health Assessment for District 15 through June 2021

	WIERNATIONAL T	Clubs										Memb	pership				Member	Strength		Cancella	tion	Rej	orts	Finance	Le	eadership	
	Status/ District Number Name of Months in Status	Clubs	Clubs in Status Quo	Clubs	% Status Quo Clubs n Financial uspension	Clubs	Clubs	Net		Members		YTD Add	NetG YTD (incl Drop Activ	ludes /e and	YTD NetGrowth% (includes Active and Status Quo)	Count 12 Months Ago		with less	Cancelle Club	ed Lost Due to	% of Clubs Cancelled for Non-Financia I	% No MMR in 3 Months	% No Officer Report in 12 months	% of Clubs with balance 90+ days	Number of Zone Chairs Recorded	Number D of O Region Va Chairs Recorded	Officers
•	T(24)	39	1	40	100%	0	0	0	916	10	926	81	125	-44	-4.54%	970	23	65%	0	0	0%	33%	0%	5%	7	0	
		39	1	40	100%	0	0	0	916	10	926	81	125	-44	-4.54%	970	24	65%	0	0	0%	33%	0%	5%	7	0	



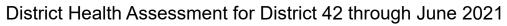
District Health Assessment for District 37 through June 2021

MIERMATIONIA				Clubs							Meml	ership				Member	Strength		Cancella	tion	Rep	orts	Finance	Le	eadership	<u> </u>
Status/ District Number Name of Months in Status *	Active Clubs	Clubs in Status Quo		% Status Quo Clubs in Financial Suspensior	Clubs I		Net	Current Members I In Active I Clubs	Members		YTD Add	NetG YTD (incl Drop Activ	ludes ve and	YTD NetGrowth% (includes Active and Status Quo)	Count 12 Months Ago		with less	Cancelle Club	d Lost Due to	% of Clubs Cancelled for Non-Financia I	% No MMR in 3 Months	% No Officer Report in 12 months	% of Clubs with balance 90+ days	Number of Zone Chairs Recorded	of	Officers Vacancies **
37	66	0	66	0%	0	1	-1	1599	0	1599	111	145	-34	-2.08%	1,633	24	45%	67	8	0%	29%	0%	2%	13	4	
	66	0	66	0%	0	1	-1	1599	0	1599	111	145	-34	-2.08%	1,633	24	45%	67	8	0%	29%	0%	2%	13	4	



District Health Assessment for District 41 through June 2021

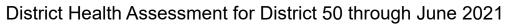
WERNATIONAL .			(Clubs							Meml	bership				Member	Strength		Cancella	tion	Rej	oorts	Finance	Le	eadership	
Status/ District Number Name of Months in Status *	Clubs	Clubs in Status Quo	Clubs		Clubs	Clubs	Net		Members		YTD Add	YTD (incl Drop Activ	rowth Nudes re and	YTD NetGrowth% (includes Active and Status Quo)	Count 12 Months Ago		with less	Cancelle Club	ed Lost Due to	% of Clubs Cancelled for Non-Financia I	% No MMR in 3 Months	% No Officer Report in 12 months	% of Clubs with balance 90+ days	Number of Zone Chairs Recorded	Number D of O Region Va Chairs Recorded	Officers
41	70	2	72	100%	1	2	-1	1924	16	1940	112	203	-91	-4.48%	2,031	27	40%	76	17	50%	24%	10%	6%	11	0	
	70	2	72	100%	1	2	-1	1924	16	1940	112	203	-91	-4.48%	2,031	28	40%	76	17	50%	24%	10%	6%	11	0	



To the second	MERNATIONAL	Clubs										Memb	ership			Membe	r Strength	1	Cancella	tion	Re	oorts	Finance	Le	eadership	o
	Status/ trict Number me of Months in Status *	Active Clubs	Clubs in Status Quo	Clubs	% Status Quo Clubs in Financia Suspensior	Clubs		Net	Current Members I In Active Clubs	Members	Total		YTD (includ Drop Active a	wth NetGrowt les (include	h% Count 1: s Months nd Ago		Clubs with less	Cancelle Club Age	ed Lost Due to	% of Clubs Cancelled for Non-Financia I	% No MMR in 3 Months	% No Officer Report in 12 months	% of Clubs with balance 90+ days	Number of Zone Chairs Recorded	Number of Region Chairs Recorded	Officers Vacancies **
42	T(24)	27	0	27	0%	1	2	-1	1038	0	1038	75	156	-81 -7.24%	1,119	38	30%	40	22	50%	7%	0%	0%	5	2 GL	T,GST
		27	0	27	0%	1	2	-1	1038	0	1038	75	156	-81 -7.24%	1,119	38	30%	40	22	50%	7%	0%	0%	5	2	



4	MTERNATIONAL				Clubs							Memb	bership				Member	Strength		Cancella	tion	Rep	oorts	Finance	Le	adership	
	Status/ strict Number ame of Months in Status *	Active Clubs	Clubs in Status Quo	Clubs	% Status Quo Clubs in Financia Suspensior	Clubs		Net	Current Members I In Active I Clubs	Members	Total	YTD Add	YTD (incl Drop Activ	rowth I udes e and	YTD NetGrowth% (includes Active and Status Quo)	Count 12 Months Ago		% of Clubs with less than 20 members	Cancelle Club	ed Lost Due to	% of Clubs Cancelled for Non-Financia I	% No MMR in 3 Months	% No Officer Report in 12 months	% of Clubs with balance 90+ days	Number of Zone Chairs Recorded		istrict fficers cancies **
45	T(24)	32	0	32	0%	0	0	0	1014	0	1014	67	99	-32	-3.06%	1,046	32	31%	0	0	0%	25%	6%	0%	8	1	
		32	0	32	0%	0	0	0	1014	0	1014	67	99	-32	-3.06%	1,046	32	31%	0	0	0%	25%	6%	0%	8	1	

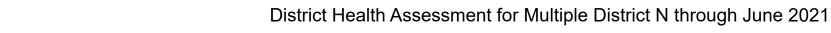


MITERIATIONAL			Cli	ubs							Mem	bership				Membei	Strength	1	Cancella	tion	Rej	oorts	Finance	Le	eadership
Status/ District Number Name of Months in Status *	Active Clubs	Clubs in Status Quo	Clubs C in Fi		New (Clubs	Net	Current Members I In Active Clubs	Members		YTD Add	Net YTD (in Drop Act	cludes ive and	YTD NetGrowth% (includes Active and Status Quo)	Count 12 Months Ago	Count	Clubs with less	Cancelle Club Age	ed Lost Due to	% of Clubs Cancelled for Non-Financia I	% No MMR in 3 Months	% No Officer Report in 12 months	% of Clubs with balance 90+ days	Number of Zone Chairs Recorded	Number District of Officers Region Vacancies Chairs ** Recorded
50	55	3	58 10	00%	0	1	-1	1505	35	1540	218	179	39	2.60%	1,501	27	40%	4	5	0%	12%	2%	7%	14	0
	55	3	58 10	00%	0	1	-1	1505	35	1540	218	179	39	2.60%	1.501	28	40%	4	5	0%	12%	2%	7%	14	0



District Health Assessment for Multiple District 19 through June 2021

MITERI	TIONAL				Clubs							Mem	bership				Member	Strength	1	Cancella	tion	Rep	ports	Finance	Le	eadership
Name	Status/ t Number of Months in Status *	Active Clubs	Clubs in Status Quo		% Status Quo Clubs in Financia Suspensior	Clubs	Cancelled Clubs	Net	Members In Active	Members	Current Total Members Count		Ne YTD (ir Drop Ac	ncludes ctive and	YTD letGrowth% (includes Active and Status Quo)	Member Count 12 Months Ago	Average Member Count Per Club	% of Clubs with less than 20 members	Cancelle Club	d Lost Due to	% of Clubs Cancelled for Non-Financia I	% No MMR in 3 Months	% No Officer Report in 12 months	% of Clubs with balance 90+ days	Number of Zone Chairs Recorded	Number District of Officers Region Vacancies Chairs ** Recorded
19 B	T(24)	30	0	30	0%	0	1	-1	616	0	616	42	105	-63	-9.28%	679	21	53%	22	5	100%	10%	0%	3%	6	0 2nd VDG
19 C	T(12)	43	0	43	3 0%	0	0	0	1177	0	1177	113	181	-68	-5.46%	1,245	27	42%	0	0	0%	7%	0%	2%	5	0
19 D	T(24)	14	1	15	5 100%	1	0	1	359	3	362	48	38	10	2.84%	352	26	40%	0	0	0%	0%	0%	7%	5	0
19 E	T(15)	27	0	27	7 0%	0	0	0	757	0	757	61	124	-63	-7.68%	820	28	37%	0	0	0%	4%	0%	0%	7	0 2nd VDG
19 F	T(24)	44	0	44	1 0%	0	1	-1	1061	0	1061	53	151	-98	-8.46%	1,159	24	48%	3	21	0%	16%	7%	2%	2	0 2nd VDG,GMT
19 G	T(14)	39	0	39	0%	0	0	0	1168	0	1168	119	180	-61	-4.96%	1,229	30	46%	0	0	0%	3%	0%	0%	4	0
19 H		20	0	20	0%	0	1	-1	695	0	695	46	106	-60	-7.95%	755	35	25%	19	9	100%	0%	0%	0%	5	0
19 I	T(24)	6	0	6	6 0%	0	0	0	208	0	208	23	34	-11	-5.02%	219	35	33%	0	0	0%	0%	0%	0%	0	0 2nd VDG
		223	1	224	1 100%	1	3	-2	6041	3	6044	505	919	-414	-6.41%	6,458	27	43%	14	35	67%	7%	1%	2%	34	0



WITE WATTONIA.	Clubs									Mem	bership				Member	Strength		Cancella	tion	Rej	ports	Finance	Le	eadership	,	
Status/ District Number Name of Months in Status *	Active Clubs	Clubs in Status Quo			Clubs	Clubs	Net Club	Current Members I In Active Clubs	Members	Total	YTD Add	Net YTD (in Drop Act	cludes ive and	YTD NetGrowth% (includes Active and Status Quo)	Count 12 Months Ago	Average Member Count Per Club	% of Clubs with less than 20 members	Cancelle Club	ed Lost Due to	% of Clubs Cancelled for Non-Financia I	MMR in	% No Officer Report in 12 months	% of Clubs with balance 90+ days	Number of Zone Chairs Recorded	of	Officers Vacancies
N 1	3	0	3	3 0%	0	0	0	174	0	174	10	23	-13	-6.95%	187	58	0%	0	0	0%	0%	0%	0%	13	0	
	3	0	3	3 0%	0	0	0	174	0	174	10	23	-13	-6.95%	187	58	0%	0	0	0%	0%	0%	0%	13	0	

^{* -} District Status: P - Provisional, T - Transitional.

^{** -} District Officers Vacancies: DG - District Governor, 1st VDG - First Vice District Governor, 2nd VDG - Second Vice District Governor.